Constructing a Culture:

A Framework to Incubate E-Learning at McMaster's Health Sciences Library

Susanna Galbraith, Virtual Services Librarian (McMaster University)

Jack Young, Digital Projects Librarian (McMaster University)

Rationale

Planning vs Reacting

• Duplication of content

Long-term Maintenance

 Typically taken on by co-op students

eLearning requires planning and maintenance




Rationale

"Do we need an eLearning team? What would it look like?"

"How could the library choose technologies?"

"How can we have greater consistency between eLearning objects?"

"Who will be creating them?"



"How do we prioritize projects?"

Overcoming Challenge

Wide Open Expectations

- With great power comes great responsibility
- Define first...
- ... then build and deliver

"Framework for eLearning. at McMaster's Health Sciences Library"

Overcoming Challenges

Learning While Creating

- Changed directions
- High-level approach
- Iterative process



U.S. DOE. 2015. Lignocellulosic Biomass for Advanced Biofuels and Bioproducts: Workshop Report,
DOE/SC-0170. U.S. Department of Energy Office of Science. (p. 37) (website)

Overcoming Challenges

Striking A Balance

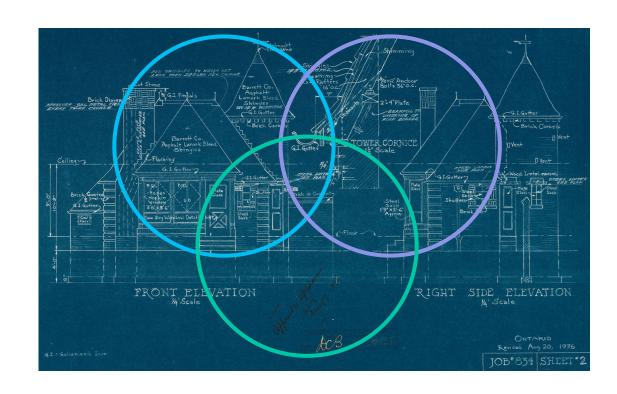
- Between strategic and practical
- Identified scope & considered sustainability
- eLearning Best Practices



The eLearning Team

Team Responsibilities:

- Support
- Development
- Evaluation



Establishing the Team

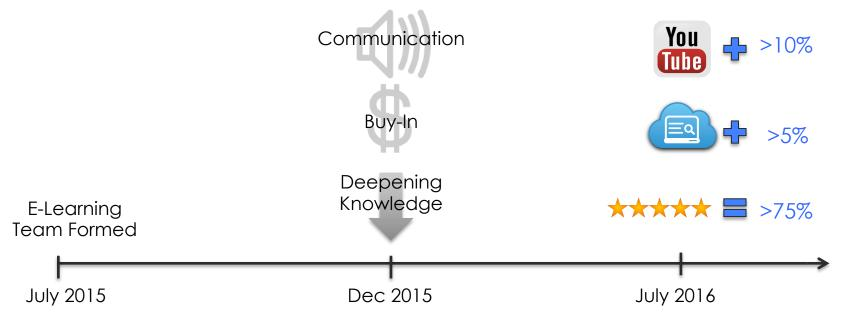
Terms of Reference

- Membership
- Authority
- Accountability



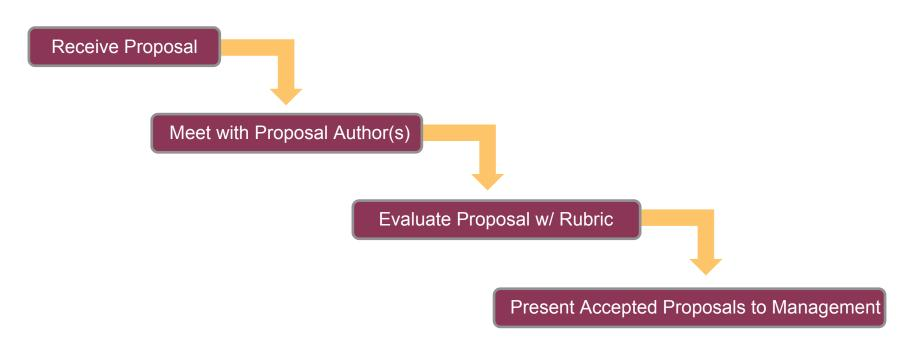
Establishing the Team

Setting Goals



Establishing the Team

The Proposal Process



Challenges

Fostering Confidence in the E-Learning Environment

- E-Learning Hub
- Proposal Form Revisions
- Continuing Education Workshops



Success Stories

Our Week of E-Learning

Monday – Received project proposal

Wednesday – Met with proposal author, formulated a plan, approved project

Thursday – Writing for the Web CE Session

Friday – Completed project posted to library website

Off-Campus Access Just Got Easier!



- 1 Visit <u>hsl.mcmaster.ca</u>
- Choose an electronic resource by:
 - Searching the Library Catalogue
 - Browsing the Resource Guides
 - Selecting a Key Resource or Popular Tool
- Enter your MAC ID and password
- 4. Get access and GetIt @ McMaster
- Get started now!

Questions?

Health Sciences Library: hslib@mcmaster.ca, 905-525-9140 ext. 22327 Mills, Thode, Innis Libraries: Lynne Serviss



Next Steps

We're Just Getting Started!

- Beyond the Basics of Evaluation
- Curriculum Integration
- Strengthen Collaborations



Steps CC-by Unsplash (Pixabay)

Questions?